

# Daily Derivatives & Market Report

#### **CONTENTS**

Page No.	Particulars
2	Market Summary
3	Nifty Futures – Derivatives Snap
4	Bank Nifty Futures – Derivatives Snap
5	Activity in Nifty Options
6	What do Nifty Technical suggest
7	Derivative Analysis
8	Disclaimer

# Index Trend Analysis

Pivot(Daily)	Close	S2	S1	Pivot	R1	R2	Daily	Weekly	Monthly
Nifty	11559	11369	11464	11618	11713	11867	Neutral	Buy	Buy
Sensex	38721	38063	38392	38934	39263	39805	Neutral	Buy	Buy
Nifty Futures	11570	11380	11475	11622	11717	11865	Neutral	Buy	Buy
Bank Nifty	30604	30003	30304	30837	31137	31671	Neutral	Buy	Buy
CNX IT	15376	15228	15302	15391	15465	15554	Sell	Neutral	Buy
CNX Midcap	17056	16728	16892	17166	17330	17604	Sell	Sell	Neutral
CNX Small Cap	6054	5950	6002	6088	6140	6226	Sell	Sell	Sell

Tuesday, July 09, 2019



## Market Summary

Domestic Indices	Close	Points	% Chg
SENSEX	38720.6	-792.8	-2.0
NIFTY	11558.6	-252.6	-2.1
MIDCAP	14432.5	-293.1	-2.0
SMLCAP	13794.5	-347.3	-2.5
BSEFMC	11346.5	-158.8	-1.4
AUTO	17136.4	-555.8	-3.1
POWER	2010.4	-64.3	-3.1
REALTY	2097.0	-76.0	-3.5
BSE IT	15235.2	-14.8	-0.1
BANKEX	34370.5	-970.1	-2.7
OILGAS	14091.8	-395.3	-2.7
METAL	10387.8	-213.7	-2.0

Currency Futures	Close	Pre. Pts	% Chg
29-July-19 EUR-INR	77.36	77.43	-0.08
29-July-19 USD-INR	68.81	68.58	0.34
29-July-19 GBP-INR	86.29	86.23	0.08
29-July-19 JPY-INR	63.51	63.59	-0.13

Advance/ Decline	Adv	Dec	Un Ch.
NSE	350	1485	90
BSE	534	1992	143

FII/DII Capital Mkt*	Buy	Sell	Net
FII	3625	4027	(402)
DII	4055	3734	321

<sup>\*</sup>NOTE: - FII AND DII data figure is provisional

### Market Commentary

Bears took full control on Dalal Street on Monday, as both the larger peers, the Sensex and the Nifty, closing lower by around 800 and 250 points, respectively. The markets made a negative start of the day, amid reports that foreign institutional investors (FlIs) sold shares worth Rs 89 crore on a net basis in the cash market, while domestic institutional investors (DIIs) bought shares worth Rs 276 crore. Anxiety remained among the market participants, as India Meteorological Department (IMD) data report showed that monsoon has covered almost the entire country, but three-fourths of MeT department's sub-meteorological divisions still fall under the 'deficient' rainfall category.

In the second half of the session, bears tighten their grip, on account of weak cues from European markets. Domestic sentiments remained pessimistic with Moody's report that there are risks of India missing 3.3 percent fiscal deficit target for the current financial year if tax revenue falls short of the projection. The Budget 2019-20 lowered fiscal deficit projection for the current financial year to 3.3 percent from 3.4 percent targeted in the Interim Budget 2019-20 in February. The street overlooked Secretary in the DPIIT, Ramesh Abhishek's statement that the initiatives announced by the government for start-ups in the Union Budget would significantly improve the flow of funds and encourage budding entrepreneurs.

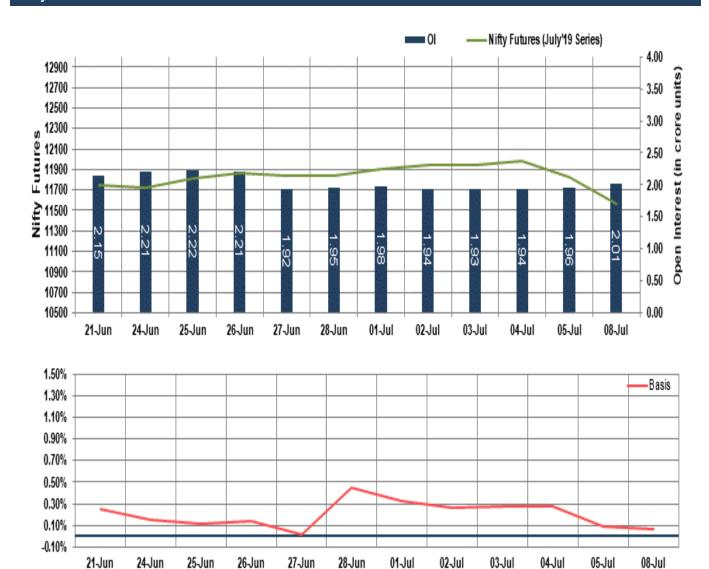
### Market Turnover & FII Derivative Data

Market TO	Current	Previous	Net%
BSE CASH	2265	2853	(21)
NSE CASH	35264	36106	(2)
NSE FO	1160083	1046887	11

FII Derivatives	Buy	Sell	Net
Ind. Futures	4340	7242	(2902)
Ind. Options	197371	194301	3070
Stk. Futures	12940	13837	(898)
Stk. Options	7042	7106	(64)

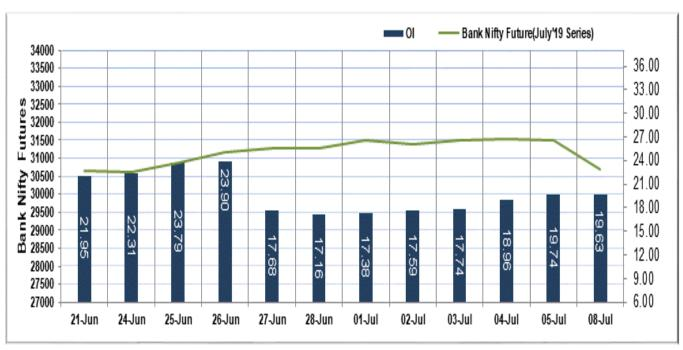


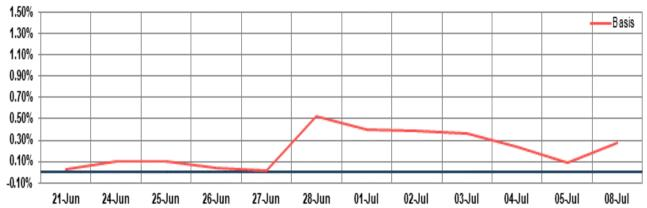
# Nifty Futures



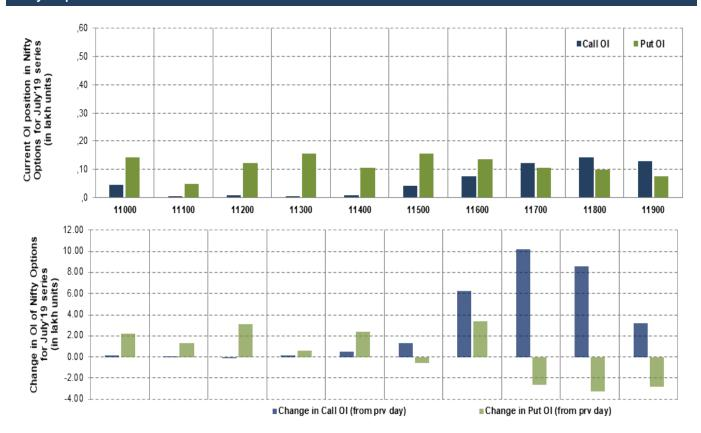


# Bank Nifty Futures





# Nifty Options



Note – Change in OI of Nifty Options refers to change from previous trading day Source-NSE, SIHL Derivatives Research (Institutional Equities)

- → Among Nifty calls 11,800 SP from the July month expiry was the most active call with an addition of 0.90 million in open interest.
- → Among Nifty puts, 11,300 SP from the July month expiry was the most active put with an addition of 0.06 million open interests.
- $\rightarrow$  The maximum OI outstanding for Calls was at 11,800 SP (1.43mn) and that for Puts was at 11,300 SP (1.60mn)



# Nifty Technical & Indices Levels



Nifty Cash prices have settled at 11558.60 down by 2.14 percent from the previous close. On the upper side it has resistance of 11600 and 11650 levels, while lower side it has support of 11500 and 11450 levels. Intraday traders should be cautious and take position accordingly.



Fresh Longs ↑Open Interest ↑ Price								
Scrip	Prev. OI	Cur. OI	% Chg. OI	LTP	Price % Chg			
CUMMINSIND	16,69,500	17,96,900	7.63	735.20	0.66			
JUSTDIAL	22,54,000	22,98,800	1.99	759.35	0.07			
YESBANK	12,44,12,200	12,66,01,200	1.76	93.60	5.64			
INDIGO	25,62,600	25,87,200	0.96	1575.15	0.47			
Short-Covering <b>↓</b> Open Interest	Price							
Scrip	Prev. OI	Cur. OI	% Chg. OI	LTP	Price % Chg			
BIOCON	1,30,35,600	1,26,59,400	-2.89	240.95	0.12			
GLENMARK	82,31,000	79,84,000	-3.00	437.85	1.41			
HCLTECH	1,08,68,900	1,04,88,100	-3.50	1039.70	1.77			
DHFL	1,92,32,000	1,85,00,000	-3.81	72.70	2.76			
Fresh Shorts ↑ Open Interest ↓ P	rice							
Scrip	Prev. OI	Cur. OI	% Chg. OI	LTP	Price % Chg			
BAJAJFINSV	6,95,750	8,24,375	18.49	7597.00	-10.26			
MINDTREE	15,26,400	17,83,800	16.86	772.10	-10.16			
NIITTECH	11,94,000	13,60,500	13.94	1311.65	-0.46			
M&MFIN	1,13,83,750	1,25,92,500	10.62	385.00	-2.10			
Long Unwinding   ◆ Open Interest	<b>→</b> Price							
Scrip	Prev. OI	Cur. OI	% Chg. OI	LTP	Price % Chg			
AMARAJABAT	12,02,600	11,15,800	-7.22	630.60	-1.31			
CONCOR	21,86,637	20,06,892	-8.22	555.25	-3.37			
IGL	58,54,750	53,32,250	-8.92	297.95	-0.25			
COLPAL	20,71,300	18,42,400	-11.05	1172.25	-0.59			

#### Disclaimer:

The Information provided by SMS or in newsletter or in any document has been prepared by Shah Investor's Home Ltd (SIHL). The Information provided by SMS or in newsletter does not constitute an offer or solicitation for the purchase or sale of any financial instrument or as an official confirmation of any transaction. The information contained herein is from publicly available data or other sources believed to be reliable, but we do not represent that it is accurate or complete and it should not be relied on as such. SIHL or any of its affiliates/ group companies shall not be in any way responsible for any loss or damage that may arise to any person from any inadvertent error in the information contained in this report or SMS. This Information provided by SMS, reports or in newsletter is provided for assistance only and is not intended to be and must not alone be taken as the basis for an investment decision. The user assumes the entire risk of any use made of this information. Each recipient of this Information provided by SMS, report or in newsletter should make such investigation as it deems necessary to arrive at an independent evaluation of an investment in the securities of companies referred to in this information provided by SMS, report or in newsletter (including the merits and risks involved), and should consult his own advisors to determine the merits and risks of such investment. The investment discussed or views expressed may not be suitable for all investors. This information is strictly confidential and is being furnished to you solely for your information.

The information should not be reproduced or redistributed or passed on directly or indirectly in any form to any other person or published, copied, in whole or in part, for any purpose. The information provided by report or SMS is not directed or intended for distribution to, or use by, any person or entity who is a citizen or resident of or located in any locality, state, country or other jurisdiction, where such distribution, publication, availability or use would be contrary to law, regulation or which would subject SIHL and affiliates/ group companies to any registration or licensing requirements within such jurisdiction. The distribution of this Information provided by SMS or in newsletter in certain jurisdictions may be restricted by law, and persons in whose possession this Information provided by SMS or in newsletter comes, should inform themselves about and observe, any such restrictions. The information given or Information provided by SMS, report or in newsletter is as of the date of the issue date of report or the date on which SMS provided and there can be no assurance that future results or events will be consistent with this information. This information is subject to change without any prior notice. SIHL reserves the right to make modifications and alterations to this statement as may be required from time to time. However, SIHL is under no obligation to update or keep the information current.

Nevertheless, SIHL is committed to providing independent and transparent recommendation to its client and would be happy to provide any information in response to specific client queries. Neither SIHL nor any of its affiliates, group companies, directors, employees, agents or representatives shall be liable for any damages whether direct, indirect, special or consequential including lost revenue or lost profits that may arise from or in connection with the use of the information. Past performance is not necessarily a guide to future performance. The disclosures of interest statements incorporated in the Information provided by SMS, report or in newsletter are provided solely to enhance the transparency and should not be treated as endorsement of the views expressed in the report. The analyst for this report certifies that all of the views expressed in this report accurately reflect his or her personal views about the subject company or companies and its or their securities, and no part of his or her compensation was, is or will be, directly or indirectly related to specific recommendations or views expressed in this report.

#### About Us:

Shah Investor's Home Ltd (SIHL) is an ISO 9001:2008 Certified financial Services Company established in 1994 at Ahmadabad, Gujarat. Customer satisfaction is guaranteed through our diversified product portfolio, professional management and customer first attitude. SIHL was the first broking house in Gujarat with membership in National Securities Depository Ltd (NSDL) and was the first broking name providing services in NSE F&O in Ahmedabad. Today, SIHL ranks among the top most players in Gujarat in retail stock broking area with 45 branches, 350 franchisee across India and providing service to more than 1,25,000 clients.